

SUMMER SCHOOL 2020

¹Vanessa Stange, ²Matthias Kühn, ¹Mark Vollrath v.stange@tu-braunschweig.de ¹Technische Universität Braunschweig, Germany ²Unfallforschung der Versicherer, Germany



Human driver reaction to L3 vehicles in mixed traffic

A driving simulator experiment on the motorway

Motivation

- In the near future, L3 functions (SAE, 2018) will be introduced on the motorway resulting in mixed traffic encounters.
- To date, most human drivers lack experience with L3 vehicles. So, it is unclear how these vehicles will affect traffic safety.
- Further, it is unclear whether and how these vehicles will be labelled in mixed traffic (cf. Schieben et al., 2018).

Are human drivers able to distinguish L3 vehicles from human-driven vehicles? How safe do human drivers feel in encounters with L3 vehicles on the motorway?

Method

Participants

N = 51 drivers (22 $^{\circ}$), 20 – 71 yrs (M = 34 yrs, SD = 15 yrs)

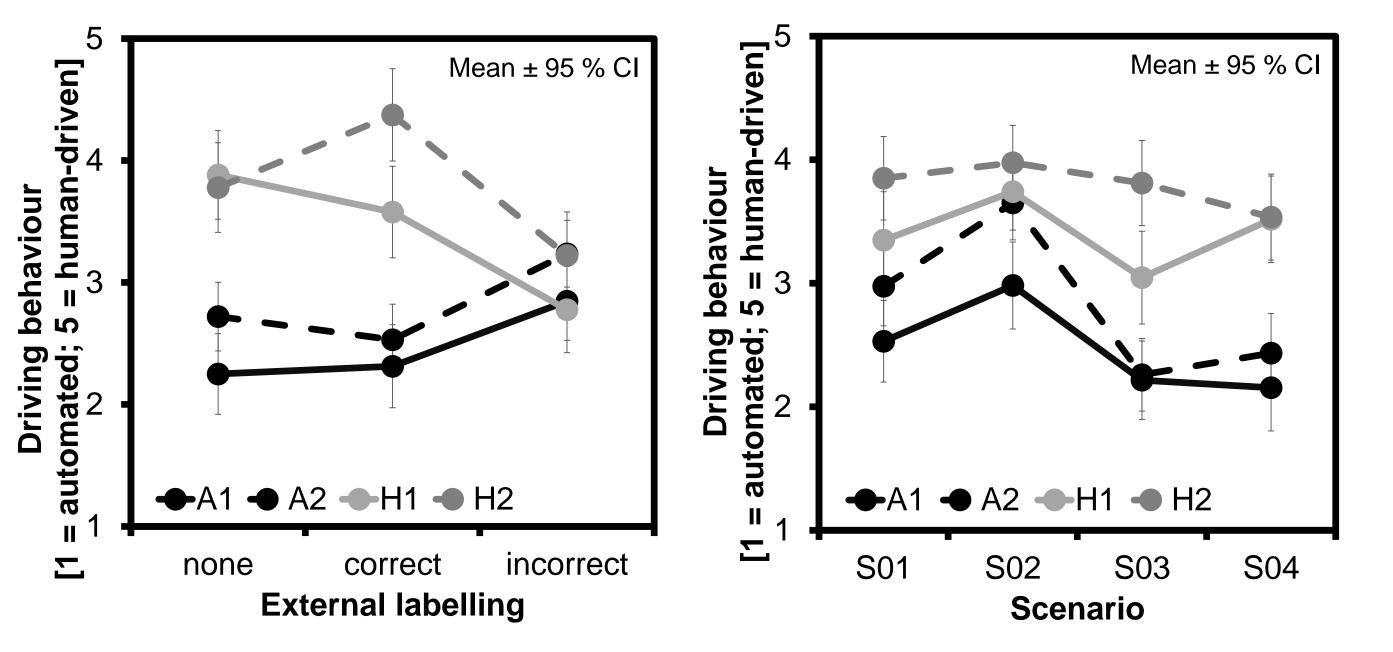
Four scenarios on the motorway (within-subject factor)

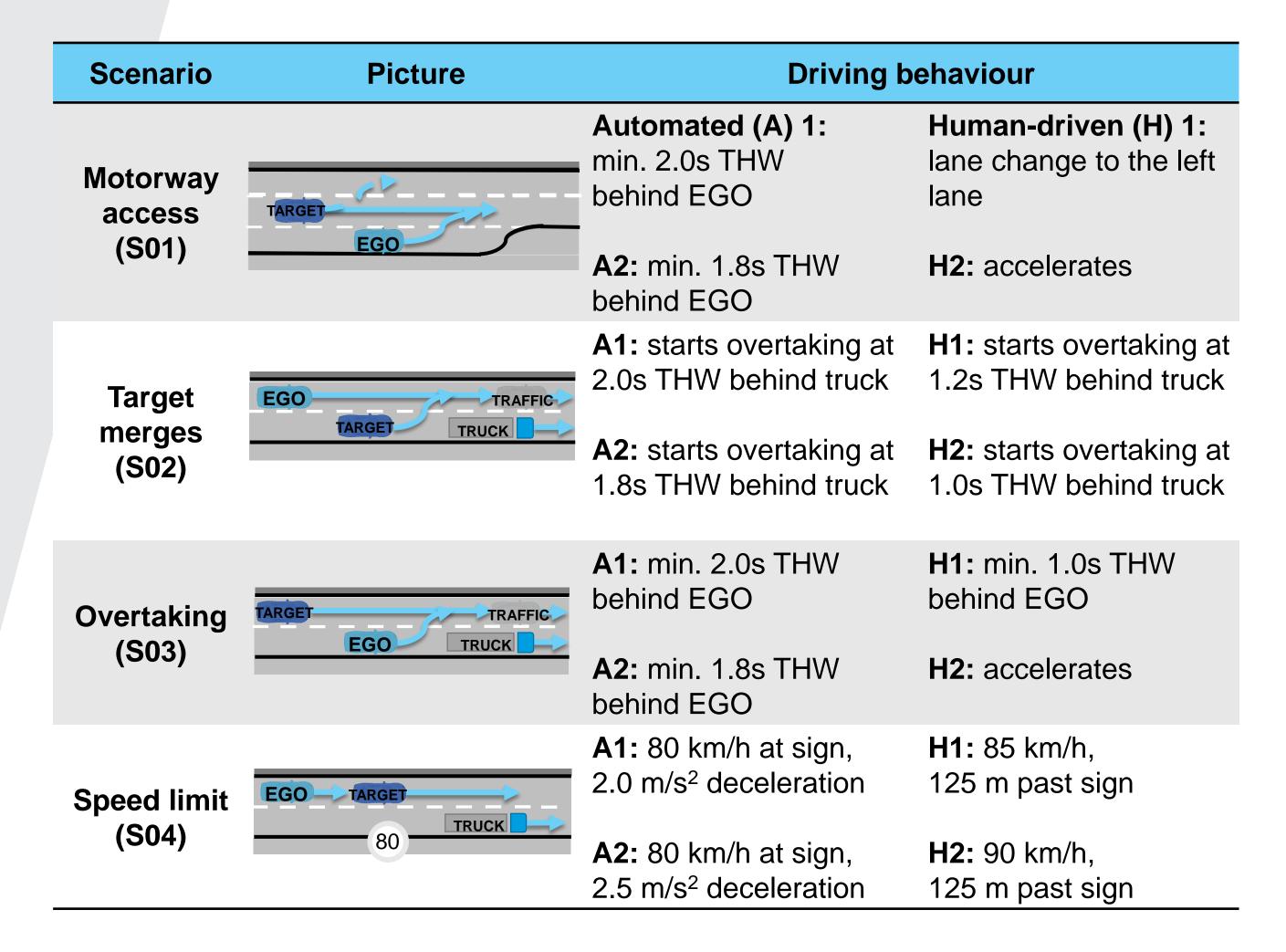
Mixed traffic scenarios selected based on structured interviews with experts (n = 9) from the industry & academia

Results

Perceived driving mode

Interaction effects between scenario & driving behavior, and between driving behavior & external labelling



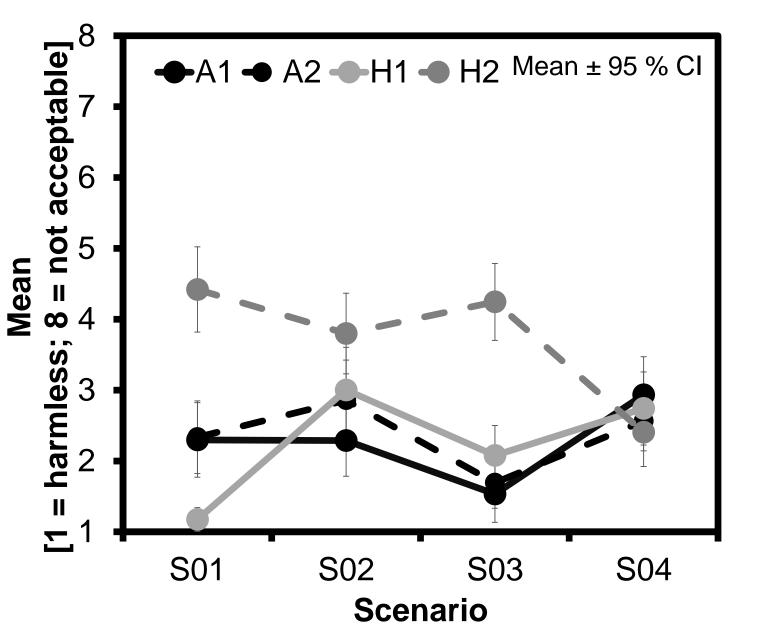


Research Design

3 x 4 x 4 mixed design

Perceived safety

Interaction effect between scenario & driving behavior



	Driving behavior (within-subject)			
External labelling (between-subject)	A A1	A2	т _{Н1}	† _{H2}
No labelling	1x	1x	1x	1x
Correct	1x	1x	1x	1x
Incorrect	1x	1x	1x	1x

Conclusion

- Human drivers identified L3 vehicles due to their behaviour. To avoid confusion, labelling should refer to *current* driving mode!
- Encounters with L3 vehicles were perceived as safe as encounters with human drivers.

www.L3Pilot.eu Twitter@_L3Pilot_ LinkedInL3Pilot



This project has received funding from the European Union's Horizon 2020

research and innovation programme under grant agreement No 723051.

Supported by the European Council for Automotive R&D

Sources

SAE International. (2018). SAE International Releases Updated Visual Chart for Its "Levels of Driving Automation" Standard for Self-Driving Vehicles. https://www.sae.org/news/press-room/2018/12/sae-international-releases-updated visual-chart-for-its-"levels-of-driving-automation"standard-for-self-driving-vehicles

Schieben, A., Willbrink, M., Kettwich, C Madigan, R., Louw. T., & Merat, N. (2018). Designing the interaction of automated vehicles with other traffic participants: design considerations based on human needs and expectations. Cognition, Technology and Work, 21(1), 69 - 85.